

FEATURES & SPECIFICATIONS

INTENDED USE — Built on the compact, low-profile Z strip channel, this LED strip offers long maintenance-free life, several color temperatures, lumen outputs and lengths. Ideal for new construction and retrofit applications in T8 lengths. Ideal for use in commercial, retail, manufacturing, warehouse, and display applications. **Certain airborne contaminants can diminish the integrity of acrylic and/or polycarbonate.** Click here for Acrylic-Polycarbonate Compatibility table for suitable uses.

CONSTRUCTION — Compact-design channel and cover are formed from code-gauge cold-rolled steel. Easy to install six-point row aligner included for continuous row mounting.

Finish: Paint options include high-gloss, baked white enamel (WH), or matte black (MB). After fabrication, five-stage iron phosphate pre-treatment ensures superior paint adhesion and rust resistance.

OPTICS — Standard diffuse snap on/snap off lens eliminates pixels, improves uniformity and minimizes qlare.

ELECTRICAL — Utilizes high-output LEDs integrated on a two-layer circuit board, ensuring coolrunning operation. Optional internal pluggable wiring harness for reduced labor cost in row mounting applications (see PLR_ ordering information on page 3). Electronic LED driver is rated for 75 input watts maximum (see Operational Data on page two for actual wattage consumption), **multi-volt input and 0-10V dimming standard**. This fixture is designed to with stand a maximum line surge of 2.5kV at 0.75kA combination wave for indoor locations, for applications requiring higher level of protection additional surge protection must be provided.

LEDs provide 80CRI or 90 CRI at 3000 K, 3500 K,4000 K or 5000 K.

Lumen output up to 1,500 lumens per foot. Luminaire should be installed in applications where ambient temperatures do not exceed 86 °F (30 °C).

INSTALLATION — Fixture may be surface mounted (with or without ZSPRG hanger), pendant or stem mounted with appropriate mounting options. Six-point aligner locks in place for easy continuous row mounting.

LISTINGS — CSA certified to US and Canadian safety standards. For use in damp locations between -40 °F (-40 °C) and 86 °F (30 °C).

DesignLights Consortium® (DLC) qualified product. Not all versions of this product may be DLC qualified. Please check the DLC Qualified Products List at www.designlights.org/QPL to confirm which versions are qualified.

www.acuitybrands.com/resources/terms-and-conditions

Note: Actual performance may differ as a result of end-user environment and application.

All values are design or typical values, measured under laboratory conditions at 25 °C. Specifications subject to change without notice.

Catalog Number

Notes

Type



LED Striplight

ZL₁D

24", 48" and 96" Lengths









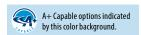


This item is an A+ capable luminaire, which has been designed and tested to provide consistent color appearance and out-of-the-box control compatibility with simple commissioning.

- All configurations of this luminaire meet the Acuity Brands' specification for chromatic consistency
- This luminaire is part of an A+ Certified solution for nLight® or XPoint™ Wireless control networks marked by a shaded background*

To learn more about A+, visit www.acuitybrands.com/aplus.

*See ordering tree for details



ORDERING INFORMATION

Lead times will vary depending on options selected. Consult with your sales representative.

Example: ZL1D L48 3000LM FST MVOLT 40K 80CRI WH

Series		Lengt	h	Reflecto	ors ²	Nominal I	umens³	Diffus	er	Voltage		Color	temperature	Color re index	endering
ZL1D TZL1D	LED striplight LED striplight	L24 L48	24" ¹ 48" 96"	SMR (blank) ASR SMR	Less reflector Symmetric Less reflector Asymmetric Symmetric Less reflector Symmetric	1500LM 2500LM 3500LM 3000LM 5000LM 7000LM 10000LM	1,500 lumens 2,500 lumens 3,500 lumens 3,000 lumens 5,000 lumens 7,000 lumens 10.000 lumens	FST	Drop lens	MVOLT 120 208 240 277 347 480	120-277V 120V 208V 240V 277V 347V ³ 480V ³	30K 35K 40K 50K	3000 K 3500 K 4000 K 5000 K	80CRI 90CRI	80 CRI 90 CRI
				JIVIN	Symmetric	14000LM	,,,,,,								

Options		,		Paint fin	ish
PLR	Plug-in wiring ^{5,6}	<u>Individua</u>	l Controls 5	WH	White
PLR1LVG	Plug-in wiring-low voltage ^{5,6}	LBOZU	360° low mount motion sensor, pre-wired 10	MB	Matte black
E7W	Emergency battery pack, <u>7W</u> CA Title 20 Noncompliant ⁷	LBHOSZU	360° low mount motion sensor with dimming, pre-wired 10	GALVB	Galvanized fixture with black plastic lens endcaps
2E7W	Two Emergency battery packs, <u>7W</u> CA Title 20 Noncompliant ^{7,8}	LBPZU	360° low mount motion sensor with photocell, pre-wired 10	GALVW	Galvanized fixture with white plastic lens endcaps
E10WLCP	Emergency battery pack, <u>10W</u> Linear Constant Power, Certified in CA Title 20 MAEDBS ^{7,8}	LBMOSZU	360° low mount motion sensor, dimming & switching photocell, pre-wired 10		
2E10WLCP	Two Emergency battery packs, <u>10W</u> Linear Constant Power, Certified in CA Title 20 MAEDBS ^{7,8}	Cord sets:			
F4FWU CD	•	CS1W	Straight plug, 120V		
E15WLCP	Emergency battery pack, <u>15W</u> Linear Constant Power, Certified in CA Title 20 MAEDBS ^{7,8}	CS3W	Twist-lock, 120V		
OUTEND	Cord set to exit endplate of fixture	CS7W	Straight plug, 277V		
Wireless Controls 5		CS11W	Twist-lock, 277V		
NLTAIR2 RLSXR10	nLight Air Generation 2 Fixture mount, LSXR sensor low mount 360°	CS25W CS97W	Twist-lock, 347V Twist-lock, 480V		
NLTAIR2 RLSXR10EM	nLight Air Generation 2 Fixture mount, LSXR sensor low mount 360°, UL924 Emergency operation 9	CS93W	600V SEOOW white cord, no plug (no voltage required)		

HC36	Hanger chain, 36"	ZLR L24 SYM WH	24" symmetric reflector, white finish
ZACVH ZLANGBKT	Aircraft cable 10' (one pair) Luma-tilt™ angle bracket for shelf or	ZLR L46 SYM UPL WH	46" symmetric reflector with uplight white finish
	ledge mounting only	ZLR L46 SYM WH	46" symmetric reflector, white finish
SQ_	Stem kit, 2" increments up to 48"	ZLR L48 ASY WH	48" asymmetric reflector, white finis
NPP16D rPP20D	nLight® switching/dimming module nLight® Air switching/dimming module	ZLR L48 SYM UPL WH	48" symmetric reflector with uplight white finish
LSXR ZSPRG WGZ24	Sensor Switch® LSXR occupancy sensor ⁴ For 15/16" T-grid only 24" wireguard, white ¹²	ZLR L48 SYM WH ZLR L92 SYM UPL WH ZLR L92 SYM WH	48" symmetric reflector, white finish 92" symmetric reflector with uplight white finish 92" symmetric reflector, white finish
WGZ48 ZLR L24 SYM UPL WH	48" wireguard, white 12,13 24" symmetric reflector with uplight,	ZLR L96 SYM UPL WH	96" symmetric reflector with uplight white finish
	white finish	ZLR L96 SYM WH UNIVERSAL REFL ALIGNER	96" symmetric reflector, white fini Universal reflector aligners, quant

Notes

- 1 Not available with 347V, 480V or Batteries
- 2 Optional. Reflectors ship separately.
- 3 See Operational Data on page 2 for actual lumens.
- 4 Utilizes step down transformer.
- 5 See ordering information on pages 4 and 5 and <u>rLSXR specification</u> <u>sheet</u> for more configurations. When choosing Sensor and PLR for same fixture, consult the factory.
- 6 Not available with cord sets.
- 7 MVOLT only. Battery Spec sheet linked for more information.
- 8 Only available with 10,000LM and 14,000LM packages.
- 9 MVOLT only.
- 10 Available with MVOLT, 347V and 480V only. This sensor configuration is suitable for minimum ambient temperature of 14°F (-10°C). See page 6 for low temperature option providing -4°F (-20°C) minimum ambient Sensors come prewired, they must be snapped into place at time of installation.
- 11 Cordsets exit back of fixture unless OUTEND option is specified.

 Must specify voltage (not required when ordering CS93W).
- 12 Not compatible with reflector
- 13 Order 2 for tandem double length fixtures (TZL1N).

INDUSTRIAL ZL1D

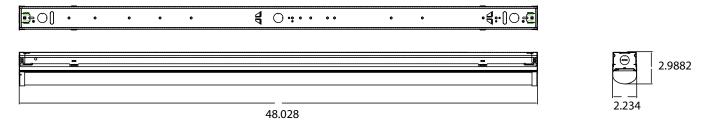
ZL1D LED Striplight

OPER	ATIONAL DAT	A											
	Nominal lumen	Length (inches)			Delivered Lumens 3500 K CCT @ 77°F (25°C) ambient temperature		Delivered Lumens 4000 K CCT @ 77°F (25°C) ambient temperature		Delivered Lumens 5000 K CCT @ 77°F (25°C) ambient temperature		Wattage @ 120V/277V	Comparable Light Source	
	package		80 CRI	90 CRI	80 CRI	90 CRI	80 CRI	90 CRI	80 CRI	90 CRI	1200/2770		
	1500LM	24	1985	1619	2030	1675	2061	1707	2137	1745	17	1-lamp 17W T8	
	2500LM	24	2682	2187	2742	2264	2785	2307	2887	2358	22	1-lamp 17W T8	
	3500LM	24	4099	3341	4190	3459	4255	3524	4412	3603	36	1-lamp 32W T8, 1-lamp 54W T5H0, 50W HID	
	3000LM	48	3880	3163	3966	3274	4028	3336	4176	3410	30	1-lamp 32W T8, 1-lamp 54W T5H0, 50W HID	
Lensed	5000LM	48	5337	4351	5456	4504	5541	4589	5745	4691	41	2-lamp 32W T8, 1-lamp 54W T5H0, 70W HID	
_	7000LM	48	7317	5965	7480	6175	7596	6291	7876	6431	59	3-lamp 32W T8, 2-lamp 54W T5H0, 100W HID	
	6000LM	96	8077	6585	8257	6816	8386	6945	8694	7099	60	3-lamp 32W T8, 2-lamp 54W T5H0, 100W HID	
	10000LM	96	11021	8985	11267	9301	11442	9477	11864	9687	81	4-lamp 32W T8, 2-lamp 54W T5H0, 100W HID	
	14000LM	96	15397	12553	15741	12995	15986	13240	16574	13534	121	4-lamp 32W T8, 3-lamp 54W T5H0, 150W HID	

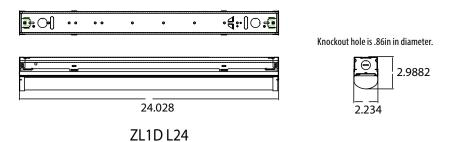
DIMENSIONS

 $\label{lem:continuous} All \ dimensions \ are \ shown \ in \ inches \ (centimeters) \ unless \ otherwise \ noted.$ Specifications subject to change without notice.

PALLET DIMENSIONS								
Length	Approximate weight	Fixtures per pallet	Approximate pallet dimensions (L x W x H)					
L24	7 lbs.	176	46" X 51" X 31 5/8"					
L48	13 lbs.	176	46" X 51" X 31 5/8"					
L96	26 lbs.	63	46" X 98 1/2" X 31 3/8"					



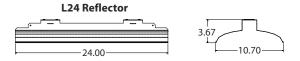
ZL1D L48

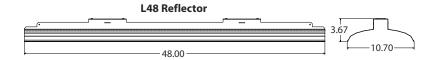



Mounting Hole Location - All Lengths



REFLECTORS (Optional)









PHOTOMETRICS

Please see www.lithonia.com

PRODUCT INFORMATION

Advanced plug-in system with two-circuit capability. Available on industrial and strip products and a variety of architectural products mounted in continuous rows. 1, 2, 3 and 4-lamp fixtures. PLR22 (2-circuit) and crossover harness switches hot circuit serving next fixture in row. Reduces fixture types on job for alternating circuit applications (see example below.)

Easy one-step installation, saves up to 35% on labor costs. Expanded switching flexibility helps save energy.

 $Rows \, can\, be\, 50\%\, longer\, with\, two-circuit\, systems.\, Polarized,\, lock-together\, nylon\, connectors\, prevent\, miswiring\, in\, the\, field.\, \#12\, THHN\, conductor,\, rated\, 600V,\, 90^\circ C.\, White\, neutral\, wire\, included.\, Grounding\, accomplished\, by\, fixture\, in-row\, connectors.$

CSA certified systems available with up to 2 circuits. G ground required.

Note: Specifications subject to change without notice.

Wiring

PLR

Advanced 1 or 2-Circuit Plug-In

ORDERING INFORMATION Lead times will vary depending on options selected. Consult with your sales representative.

Series	Number	of hot wires	Branch circuits			Dimming		Ground		
PLR PLR22	(blank) 1 2	Not required for 22 Black Black and red	<u>Circuits to</u> (blank) A B	which ballast is connected Not required for 22 or PLR1 Black wire Red wire	Emergen (blank) ELA ELB	<u>ocy circuit connected</u> No emergency circuit Emergency circuit wired to black wire Emergency circuit wired to red wire	LV	Low-voltage dimming	G	Ground, required

Typical Applications

- · Multiple-circuit and single-circuit for longer continuous rows
- Multiple-circuit with alternating fixtures on separate circuits and 2-circuit (PLR 22)
- Multiple circuit with night-lights located along row as desired

INDUSTRIAL

LSXR — Fixture Mount Occupancy Sensor (see

www.AcuityControls.com for additional information)

- Three interchangeable lens options to satisfy multiple mounting heights and coverage pattern requirements.
- Integrated mounting bracket drops lens down 3" from chase nipple.
- Single or dual relay versions designed with robust protection from the harsh switching requirements of T5 and LED loads.
- Photocell and 0-10VDC dimming options.
- No PIR field calibration or sensitivity adjustments required.
- Sensor ambient temperature rating of 14°F (-10°C) to 131°F (55°C).

LSXR configuration	Comparable CMRB sensor	Old style sensor nomenclature								
For shortest lead times use one of the following LSXR configurations										
LCOZU	CMRB 50	MSI								
LCHOSZU	CMRB 50 D	MSID								
LCPZU	CMRB 50 P	MSIPED								
LAOZU	CMRB 6	MSI360								
LAHOSZU	CMRB 6 D	MSI360D								
LAPZU	CMRB 6 P	MSI360PED								

SELECTIONS BELOW WILL EXTEND ORDER LEAD TIME. CONSULT YOUR SALES REPRESENTATIVE FOR DETAILS.

SINGLE RELAY

ORDERING INFORMATION Example: LAHOSZU

Series Lens opt	ion Dimming/Photocell	Max. dim level	Min. dim level	Temp/Humidity	Default occupancy time delay
infrared indoor 360 occupancy sensor B Low 360 C Higi	mount, operation	0 10VDC 9 9VDC 8 8VDC 7 7VDC	S Minimum dim level of ballast 1 1 VDC 2 2 VDC 3 3 VDC 4 4 VDC 5 5 VDC 6 6 VDC	Z None T Low temperature ²	30 sec

Notes

- 1 Max and min dim levels not applicable with this option.
- 2 Ambient temperature rating of -4°F (-20°C) to 131°F (55°C).

DUAL RELAY (Available with 120, 277, and 347V only)

ORDERING INFORMATION Example: LA2KZU

Series Lens option		Poles	Operating mode	Temp/Humidity	Default occupancy time delay		
L LSXR passive infrared indoor occupancy sensor	A High mount, 360° B Low mount, 360° C High mount aisleway	2 Dual relay	J None K Alternating off relays (promotes even lamp wear) O Alternating off relays w/photocell P Switching photocell(on/off) E Photocell on/off (pole 1 only) F Photocell on/off - both poles (dual set-point)	Z None T Low tempera- ture ¹	1 30 sec		

Example: LENS 50 J100

Replacement lenses: Order as separate catalog number.											
Lens type 6 High mount 360° 10 Low mount 360° 50 High mount aisleway	Package quantity [blank] Single Lens J10 10-pack J100 100-pack										
	Lens type 6 High mount 360° 10 Low mount 360°										

Notes

1 Ambient temperature rating of -4°F (-20°C) to 131°F (55°C).

INDUSTRIAL ZL1D

OPTIONS AND ACCESSORIE

The Z Series fixture offers numerous options for almost every electrical and optical component, including a long list of field-installable accessories.



HANGER CHAIN

36" chain with Y hanger.

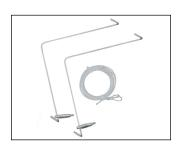
Order as: HC36



Z SPRING HANGER

Snap 'n' lock design requires no fasteners and can be used on T-grid ceiling or universal mounting systems.

Order as: ZSPRG



ZACVH HANGER

10' Aircraft cable with Y hanger.

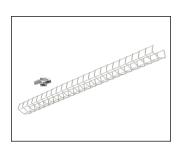
Order as: ZACVH



ANGLE MOUNTING BRACKET

Luma-tilt™ angle bracket ships as a pair

Order as: ZLANGBKT



WIRE GUARD

Order as: WGZ24 WGZ48